

## TE'S CROMPTON INSTRUMENTS INTEGRA 1222 DIGITAL METERING SYSTEM

#### **FEATURES**

- DIN 96 enclosure
- Backlit LCD screen
- Voltage IN-OUT connections
- CT current measurement 5A/1A
- Plug and socket connections
- Programmable VT, CT ratios
- Modbus™ RTU
- Individual harmonics to 63rd
- Non-volatile memory 1MB

#### **APPLICATIONS**

- Commercial Buildings
  Disclosures
- Nabers
- National Construction Code (NCC)
- Greenstar Energy
  Management

#### **APPROVALS**

- IEC BS EN 61010-1:2010
- BS EN 61326-1:2013
- IEC 62053-21 Class 0.5
- IEC 62053-24 Class 0.5

The Crompton Instruments Integra 1222 digital metering system (dms) from TE Connectivity enables cost effective solution for the measurement and display of all electrical parameters including total harmonic distortion (THD) and individual, up to the 63rd harmonic.

#### DISPLAY

High definition screen features programmable backlight for high contrast visibility in low light and direct sunlight applications. The light can be programmed to automatically dim after set period of time for energy saving.

New "petal" array icons shows the percentage of full scale power of the measured system and the instantaneous PF measurement gives clear PF indication. Total power consumption is displayed on the screen at all times.

### RJ12 PLUG AND SOCKET WIRING SOLUTION

Integra 1222 dms and the 3-in-1 current transformers feature Q2C wiring solution for simple yet fast installation utilising plug and socket connections and pre-cut wiring looms, which allow to reduce assembly time and connection errors. IN-OUT voltage connections reduce wiring and installation time.

#### COMMUNICATION

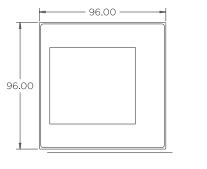
Modbus RTU (RS485) available on all models. Two pulsed outputs available on self powered only.

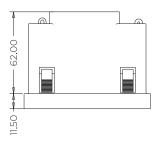
#### ENCLOSURE AND SYSTEM

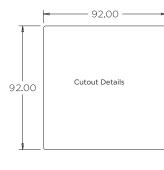
The DIN 96 panel mounted enclosure includes integral panel mounting clips for quick and easy fitting and to suit user requirements, the range includes single-phase, three-phase three-wire and three-phase four-wire capability, all selectable at the point of installation.

### CROMPTON INSTRUMENTS INTEGRA 1222 DIGITAL METERING SYSTEM

#### DIMENSIONS



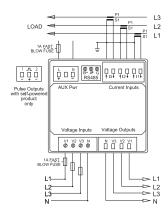




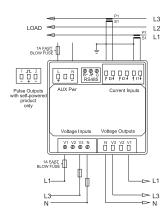
#### DISPLAYED PARAMETERS

- Voltage per phase L-N, L-L
- Current per phase and Max Demand
- Power Factor per phase and system
- Total Harmonic Distortion Voltage and Current per phase
- Neutral current
- Frequency system
- Phase Sequence
- Active Power (P) per phase, total and Max Demand
- Reactive Power (Q) per phase, total and Max Demand
- Apparent Power (S) per phase, total and Max Demand
- Energy Active and Reactive Importing and Total
- Energy Active and Reactive Exporting and Total

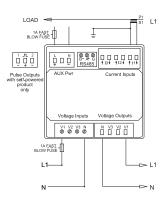
#### AUXILIARY AND SELF POWERED WIRING DIAGRAMS



3-phase 4-wire







1-phase 2-wire

PRODUCT CODES		
Description	Part number	
INTEGRA 1222 multifunction panel meter		
LCD Display Input 480 V L-L	INT-1222-S-010	
2 pulsed outputs, Modbus RS485		
Self powered		
INTEGRA 1222 multifunction panel meter	INT-1222-M-010	
LCD Display Input 480 V L-L		
Modbus RS485		
Auxiliary powered		



### SPECIFICATIONS

SPECIFICATIONS	
Input	
Nominal input voltage	57.7 - 276 V AC L-N (100-480 V L-L)
· -	576 V L-L MAX
Max. continuous input overload voltage	120% of nominal
Max. short duration input voltage	2 x nominal voltage for 1 second
Nominal input voltage burden	< 0.2 VA per phase
Nominal input current	1A AC or 5A AC
Nom. Input current burden	< 0.1 VA
Max. continuous input overload current	120% of nominal
Max. short duration input current (300 msec)	20 x nominal current for 1 second
Auxiliary Powered	
	57.7-276 V L-N (100-480 L-L) AC/DC
Operating range	50/60 Hz or Self powered from any phase
Supply burden	<5 VA
Accuracy	
Voltage (V)	+/- 0.5% of range maximum
Current (A)	+/- 0.5% of range maximum
Frequency (Hz)	+/- 0.2% of mid-frequency
Power factor (PF)	+/- 1% of unity (0.01)
Active power (W)	+/- 0.5% of reading
Reactive power (VAr)	+/- 0.5% of reading
Apparent power (VA)	+/- 0.5% of reading
Active energy (kWh)	+/- 0.5% of reading to IEC 62053-21
Reactive energy (kVArh)	+/- 0.5% of reading to IEC 62053-24
THD	2% to 63rd harmonic
Measured Range	
Voltage (V)	5 - 120% of nominal (Min 100 V - self powered)
Current (A)	5 - 120% of nominal
Frequency (Hz)	44 - 66 Hz
Power (W, VAr, VA)	5 - 144% of nominal (bi-directional)
Energy	8 digit, upto 9999999.9 MWh
Power factor	4 quadrant
THD	0 – 40% upto 63rd harmonic
Environment	
Operating temperature	-25°C to +70°C
Storage temperature	-40°C to +80°C
Relative humidity	0 to 95%, non-condensing
Shock	30 g in 3 planes
Vibration	10 Hz to 50 Hz, IEC 60068-2-6, 2 g
Surge voltage	4 kV (IEC 61000-4-5)
Impulse voltage	6 kV (IEC 60060-1)
Electromagnetic immunity	80 MHz - 2 GHz at 10 V/m IEC 61000-4-3
Electrostatic discharge	15 kV (IEC 61000-4-2)
Altitude	3000 m
Warm-up	1 minute
Outputs	
Pulsed output relay (self powered only)	Opto-coupled, potential-free SPST-NO contact
	50 mA at 230 V AC
Contact rating current	27 mA at 27 V DC
Contact rating voltage	5-27 V DC
Pulse width	60 / 100 / 200 ms
Pulse rate	0.001/0.01/0.1/1/ 0/100/1000 kWh/kVArh
Pulsed output relay (non-configurable)	2400IMP/kWh
Communications	Modbus RTU (RS485)
Туре	2-wire half duplex
Baud rate	2400, 4800, 9600, 19200, 38400
Address	1 to 247
Enclosure	DIN 06 papal marint
Enclosure style	DIN 96 panel mount
Dimensions	96x96x62 mm
Panel cut-out	92x92 mm
Panel cut-out Panel thickness	1-5 mm
Panel thickness	1-5 mm Front IP54, Rear IP30, IP65 (with panel
Panel thickness Protection rating	1-5 mm Front IP54, Rear IP30, IP65 (with panel gasket)
Panel thickness Protection rating Material	1-5 mm Front IP54, Rear IP30, IP65 (with panel gasket) UL 94-VO
Panel thickness Protection rating Material Weight	1-5 mm Front IP54, Rear IP30, IP65 (with panel gasket) UL 94-VO 340 g 0.05 mm <sup>2</sup> - 2.5 mm <sup>2</sup> stranded wire
Panel thickness Protection rating Material Weight Cable size	1-5 mm Front IP54, Rear IP30, IP65 (with panel gasket) UL 94-VO 340 g

PARAMET	FDS	
Button	Scr	Parameter
	1	Watts L1 Volts L1 Current L1 Active Energy L1
	2	Watts L2 Volts L2 Current L2 Active Energy L2
ESC Ph S	3	Watts L3 Volts L3 Current L3 Active Energy L3
	4	Watts L1 Volts L1 Current L1 Reactive Energy L1
	5	Watts L2 Volts L2 Current L2 Reactive Energy L2
	6	Watts L3 Volts L3 Current L3 Reactive Energy L3
	1	L-N Volts L1, L2, L3
_	2	L-L Volts L1, L2, L3
I ■ V/A	3	Current L1, L2, L3, N
	4	V-THD% per line
	5	I-THD% per line
	6	Phase Sequence V&I
	1	PF and System Freq
MD A	2	PF per phase
PF Hz	3	Max Current Demand per phase
	4	System Max demand P, Q, S.
_	1	Active Power (P) L1, L2, L3
P	2	Reactive Power (Q) L1, L2, L3
	3	Apparent Power (S) L1, L2, L3
	4	System Powers P,Q,S
E	1	Imp Active Energy Exp Active Energy
له <sup>ت</sup>	2	Imp Reactive Energy Exp Reactive Energy
	3	Total Active Energy Total Reactive Energy



# **Q2C WIRING SOLUTION** Ensures error free installation and reduces wiring time by 80%.

With the Q2C wiring solution, you can quickly and easily connect the INTEGRA 1222 Digital Metering System and 3-in-1 current transformers.

#### **KEY BENEFITS**

- A complete wiring solution with integral connectors and earthing
- Screwless terminal connections, vibration proof and maintenance free
- Reduced installation time
- Eliminates potential cost of errors in electrical connections or programming
- Tidy solution for cable management



#### VOLTAGE METER TO METER LOOM

The meter to meter loom connects the voltage for upto 32 meters using high quality LSZH cable fitted with suitable plugs and socket for safe and easy voltage connections.



Part Number	Length
Q2C-VMM-0600-01	600 mm
Q2C-VMM-1000-01	1000 mm
Q2C-VMM-1200-01	1200 mm
Q2C-VMM-1500-01	1500 mm
Q2C-VMM-2000-01	2000 mm
Other lengths available	

#### VOLTAGE METER TO OPEN LOOM

The meter to open loom connects the voltage supply from the fused connections to the meter using high quality LSZH cable fitted with suitable plugs and socket for safe and easy voltage connections.

	$\supset$
Part Number	Length
Q2C-VFO-0600-01	600 mm
Q2C-VFO-1000-01	1000 mm
Q2C-VFO-1200-01	1200 mm
Q2C-VFO-1500-01	1500 mm
Other lengths available	

#### CURRENT TO METER LOOM

The current to meter loom connects the current from the current transformer to the current input on the meter using high quality LSZH cable fitted with suitable plugs and socket for safe and easy voltage connections.



Other lengths available	
Q2C-CTM-2500-01	2500 mm
Q2C-CTM-2000-01	2000 mm
Q2C-CTM-1500-01	1500 mm
Q2C-CTM-1200-01	1200 mm

#### CURRENT TO OPEN LOOM

The open loom allows to hard wire the high quality LSZH cable to any CT while the plug connector ensures quick and safe connection to the inputs on the meter fitted with suitable plugs.



Part Number	Length	
Q2C-CMO-0600-01	600 mm	
Q2C-CMO-0900-01	900 mm	
Q2C-CMO-1200-01	1200 mm	
Q2C-CMO-1500-01	1500 mm	
Q2C-CMO-2000-01	2000 mm	
Q2C-CMO-2500-01	2500 mm	
Other lengths available		





## **Q2C 3-IN-1 CURRENT TRANSFORMERS**





#### QC3N1-25

#### 76 mm wide x 60 mm deep x 68 mm high

PART NUMBER	RATIO	BURDEN VA AGAINST CLASS INDEX			APERTURE
		CLASS 0.5	CLASS 1	CLASS 3	(MM)
QC3N1-25-60/5	60/5	-	1	2	3 @ 15x25
QC3N1-25-100/5	100/5	-	1.5	2.5	3 @ 15x25
QC3N1-25-125/5	125/5	-	1.5	2.5	3 @ 15x25
QC3N1-25-160/5	160/5	1.5	1.5	2.5	3 @ 15x25

#### QC3N1-35

105 mm	wide x 3	8 mm	deep >	x 68.5	mm high
--------	----------	------	--------	--------	---------

PART NUMBER	RATIO	BURDEN VA AGAINST CLASS INDEX			APERTURE
		CLASS 0.5	CLASS 1	CLASS 3	(MM)
QC3N1-35-100/5	100/5	-	1.5	2	3 @ 21x25
QC3N1-35-125/5	125/5	-	1.5	2.5	3 @ 21x25
QC3N1-35-160/5	160/5	1.5	1.5	2.5	3 @ 21x25
QC3N1-35-250/5	250/5	1.5	1.5	2.5	3 @ 21x25

#### QC3N1-45

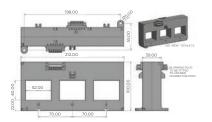
142 mm wide x 39 mm deep x 86 mm high

PART NUMBER	RATIO	BURDEN VA AGAINST CLASS INDEX			APERTURE
		CLASS 0.5	CLASS 1	CLASS 3	(MM)
QC3N1-45-250/5	250/5	-	2.5VA	-	3 @ 32x27
QC3N1-45-400/5	400/5	-	2.5VA	-	3 @ 32x27
QC3N1-45-630/5	630/5	2.5VA	5VA	-	3 @ 32x27

#### QC3N1-70

212 mm wide x 39 mm deep x 100 mm high

R	PART NUMBER	RATIO	BURDEN VA AGAINST CLASS INDEX			APERTURE
			CLASS 0.5	CLASS 1	CLASS 3	(MM)
	QC3N1-70-400/5	400/5	-	2.5VA	-	3 @ 52x40
	QC3N1-70-630/5	630/5	2.5VA	2.5VA	-	3 @ 52x40
	QC3N1-70-800/5	800/5	2.5VA	5VA	-	3 @ 52x40





2300		2800	0	
-	60.00 105.00	-	-38.	20 VE
25.00	Crimina	5	- 24	
00589 21.00 21.00	35.00	34.25	-	-

ENERGY /// CROMPTON-INSTRUMENTS.COM

## **3-IN-1 CURRENT TRANSFORMERS**



A range of 3-in-1 current transformers combine three traditional current transformers in one moulded case. 3-in-1 current transformers can be directly installed next to a three-phase moulded case circuit breaker, thus saving installation time where fitting three standard individual current transformers would be required. The M3N1 range of current transformers offers primary currents between 60-630A with 5A secondaries with up to Class 0.5 accuracy performance.

#### M3N1-25

#### Case size: 75 mm wide x 60 mm deep x 80 mm high

PART NUMBER	RATIO	BURDEN VA AGAINST CLASS INDEX			APERTURE
		CLASS 0.5	CLASS 1	CLASS 3	(MM)
M3N1-25-60/5	60/5	-	1	2	3 @ 15x25
M3N1-25-100/5	100/5	-	1.5	2.5	3 @ 15x25
M3N1-25-125/5	125/5	-	1.5	2.5	3 @ 15x25
M3N1-25-160/5	160/5	1.5	1.5	2.5	3 @ 15x25

#### M3N1-35

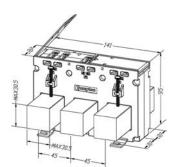
Case size: 105 mm wide x 38 mm deep x 80 mm high

PART NUMBER	RATIO	BURDEN VA AGAINST CLASS INDEX			APERTURE
		CLASS 0.5	CLASS 1	CLASS 3	(MM)
M3N1-35-100/5	100/5	-	1	2	3 @ 21x25
M3N1-35-125/5	125/5	-	1.5	2.5	3 @ 21x25
M3N1-35-150/5	150/5	-	1.5	2.5	3 @ 21x25
M3N1-35-160/5	160/5	1.5	1.5	2.5	3 @ 21x25
M3N1-35-200/5	200/5	1.5	1.5	2.5	3 @ 21x25
M3N1-35-250/5	250/5	1.5	1.5	2.5	3 @ 21x25

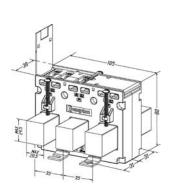
#### M3N1-45

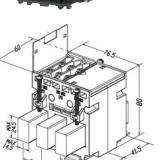
Case size: 141 mm wide x 38 mm deep x 95 mm high

PART NUMBER	RATIO	BURDEN VA AGAINST CLASS INDEX			APERTURE
		CLASS 0.5	CLASS 1	CLASS 3	(MM)
M3N1-45-250/5	250/5	1.5	1.5	2.5	3 @ 31x31
M3N1-45-300/5	300/5	2.5	2.5	3.75	3 @ 31x31
M3N1-45-400/5	400/5	2.5	2.5	3.75	3 @ 31x31
M3N1-45-500/5	500/5	2.5	2.5	3.75	3 @ 31x31
M3N1-45-600/5	600/5	2.5	2.5	3.75	3 @ 31x31
M3N1-45-630/5	630/5	2.5	2.5	3.75	3 @ 31x31









## **CURRENT TRANSFORMERS RANGE**



#### **EBONY CURRENT TRANSFORMERS**

The range of Crompton Instruments Ebony current transformers offers wide system current ratings, apertures, busbar and case sizes to suit every application. Manufactured to meet EN60044 the range benefits include ratio rating from 1/5 to 6000/5, accuracy up to Class 0.5, integral terminal cover for safety and multiple mounting options.

Supplied with metal feet. DIN rail clips and busbar mounting as standard.

For use with the CTO range of wiring looms.



#### MR SERIES CURRENT TRANSFORMERS

MR transformers are used to accurately measure high alternating primary currents, converting the primary current into a proportional secondary current as required for measurement and instrumentation. They are available in 5 amp or 1 amp secondary versions.



#### SPLIT CORE CURRENT TRANSFORMERS

A range of split core current transformers that offers a cost effective and efficient method by which the current can be measured without the need to break the conductor, thereby reducing installation and commissioning time.



#### MINIATURE SPLIT CORE CURRENT TRANSFORMERS

A range of miniature split core current transformers that offers a cost effective and efficient method by which the current can be measured without the need to break the conductor, each current transformer is supplied with colour coded leads of up to 3 meters for connection to the monitoring device. The MSC range of current transformers offers primary currents between 60-500A with 1 or 5A secondaries with class 1 accuracy performance. (Class 3 for 60-80A range).

For full range and part numbers visit Crompton-instruments.com

#### About TE Connectivity

**TE Connectivity Ltd.** (NYSE: TEL) TE Connectivity is a \$12 billion global technology leader. Our commitment to innovation enables advancements in transportation, industrial applications, medical technology, energy, data communications, and the home. TE's unmatched breadth of connectivity and sensor solutions, proven in the harshest of environments, helps build a safer, greener, smarter and more connected world. With 75,000 people – including more than 7,000 engineers – working alongside customers in nearly 150 countries, we help ensure that EVERY CONNECTION COUNTS.

#### WHEREVER ELECTRICITY FLOWS, YOU'LL FIND TE ENERGY



# crompton-instruments.com

CE

 $\langle \! \circ \! \rangle$ 

### For email or phone, go to:

crompton-instruments.com

## FOR MORE INFORMATION: TE Technical Support Centres

UK	+44 1376 509 401
USA:	+1 800 327 6996
Australia	+61 1300 656 090
Singapore	+65 6590 5151

Hong Kong: +852 2738 8193

#### crompton-instruments.com

© 2018 TE Connectivity Ltd. All Rights Reserved. EPP-2882-03/19.

TE, TE Connectivity, the TE connectivity (logo) and Integra are trademarks of the TE Connectivity Ltd. family of companies. Crompton is a trademark of Crompton Parkinson and is used under a licence. Other logos, product and company names mentioned herein may be trademarks of their respective owners. While TE has made every reasonable effort to ensure the accuracy of the information in this brochure, TE does not guarantee that it is error-free, nor does TE make any other representation, warranty or guarantee that the information is accurate, correct, reliable or current. TE reserves the right to make any adjustments to the information contained herein at any time without notice. TE expressly disclaims all implied warranties regarding the information contained herein, including, but not limited to, any implied warranties of merchantability or fitness for a particular purpose. The dimensions in this brochure are for reference purposes only and are subject to change without notice. Specifications are subject to change without notice. Consult TE for the latest dimensions and design specifications.